







Lead Employer

Maternity Handbook

Your complete guide to pregnancy at work and maternity leave

Contents

03 Pregnancy key dates

04 - 05 Maternity leave and pay

Entitlement / Commencement of Leave 04
Eligibility / Calculation of maternity pay 05

- **06** Roles and responsibilities
- **07 09** Keeping in Touch Days / Return to Training

Supported return to training days 08

- **09** Link to Initial risk assessment for new/expectant/breastfeeding mothers form
- **10** Supporting documents
- 11 Checklist for colleagues-in-training
- 12 Frequently asked questions
- **13** Breastfeeding support in the workplace
- **14** Contact us

Pregnancy key dates

Please refer to the dates below to ensure that everything is completed in preparation for you going on maternity leave.

Week 12



By this week, your initial risk assessment should have beer completed. This should be done when you notify your supervisor.

Week 19



You should request your MATB1 at your next antenatal appointment.

Week 25



This is the latest you should inform your supervisor and LE about your pregnancy and submit your application form and MATB1. This is referred to as your qualifying week, for leave and pay purposes.

You should also make arrangements to meet with your TSTL / ES /MEM to discuss and plan any KIT days and supported return to training days that maybe required Please see page 7 for further information.

Week 27



You should have completed a follow-up risk assessment for your second trimester of pregnancy by week 27.

Week 29



36

8

12

16

20

24



Providing LE has received all of your documentation, we will have written to you to confirm your chosen start and expected due date of maternity leave. This is the earliest point at which your maternity leave can start.

32 Week 36



Payroll will write to you the month you are due to go on maternity leave to provide your maternity calculations.

Week 40



Your due date; however, if you are absent from work due to a pregnancy related illness in the last four weeks before your due date, your maternity will commence at 36 weeks of pregnancy.

Maternity Leave: Entitlement

Occupational Maternity Pay (OMP) may be granted to trainees who have 12 months continuous service with the Trust or another NHS organisation at the beginning of the 11th week before the expected week of childbirth (EWC).

The Trust must be notified in writing before the 15th week before the EWC stating the date she wishes to start her maternity leave; provides a MATB1 certificate and intends to return to work with the Trust or another NHS employer for a minimum period of three months.

To be eligible for Statutory Maternity Pay (SMP), the trainee must have completed 26 weeks continuous service with the Trust by the 15th week before the expected week of childbirth. If a mother elects to take Shared Parental Leave she will cease her Maternity Leave (see the Lead Employer Shared Parental Leave Policy) and will no longer be entitled able to claim either OMP or SMP. Statutory regulations state you are not permitted to work for the first two weeks after birth.

Commencement of Leave



Maternity leave shall not normally commence prior to the 11th week before the EWC (29 weeks pregnant) but can commence at any time up to the EWC.



Maternity Leave: Entitlement

Trainees who are eligible for OMP as outlined above will be entitled to the following:-

- For the first 8 weeks of leave full pay (less any SMP or Maternity Allowance to which they may be entitled)
- For the next eighteen weeks of leave half of full pay plus SMP or Maternity Allowance (reduced only to the extent that half pay and SMP do not exceed full pay)
- For the next 13 weeks of Leave SMP only (Extension of Maternity Pay)
- For the next 13 weeks Trainees may take additional unpaid maternity leave making a total of 52 weeks

By prior agreement with the employer this entitlement may be paid in different ways; for example, a combination of full pay and half pay or a fixed amount spread equally over the maternity leave period.

Maternity Leave: Eligibility

Trainees who are eligible for SMP will be entitled to the following:-

For the first six weeks of leave

For the next 33 weeks of leave

The additional 13 weeks of leave

90% of salary

Standard rate of SMP / 90% of the employee's average weekly earnings if lower the additional 13 weeks of leave



Trainees who are not eligible for SMP may be entitled to Maternity Allowance (MA).

 MA - a flat rate allowance is paid by the Department of Social Security for up to 39 weeks to individuals who are not entitled to SMP. Trainees who do not meet the criteria for SMP but have worked at least 26 weeks in the 66-weeks ending with the week before the EWC may be eligible for this allowance.

Trainees who are entitled to MA will receive 39 weeks paid at a rate of 90% of the employee's earning, or at the lesser rate of MA, whichever is lower

MA is deducted from the trainees OMP where they are in receipt of full pay or when the half pay OMP and MA exceeds the full pay rate.

Irrespective of entitlement to OMP, SMP or MA all trainees have the right to take 52 weeks of maternity leave.

Calculation of Maternity Pay

Full pay will be calculated using the average weekly earnings rules used for calculating SMP entitlements (including any banding payments). NB This excludes any income earned by the trainee outside their contract of employment e.g. locum work.



NB; In the case of a trainee on unpaid sick absence or on sick absence attracting half pay during the whole or part of the period used for calculating average weekly earnings in accordance with the earnings rules for SMP purposes, average weekly earnings for the period of sick absence shall be calculated on the basis of notional full sick pay.

Maternity: Roles and Responsibility

What are your host organisation's responsibility to you during pregnancy and maternity leave?

- To complete an initial risk assessment when you first notify your supervisor of your pregnancy
- To complete further risk assessments during your second and third trimester or if anything in your pregnancy changes and you feel you may need adjustments/additional support
- To allow reasonable paid time off during working hours for antenatal appointments
- To ensure trainees on maternity leave are kept informed of any changes happening in the it host organisation

What is the Lead Employer's responsibilities to you during pregnancy and maternity leave?

- To write to trainees to confirm their expected start and return date of maternity leave
- To calculate accrued annual leave to be taken at the end of maternity leave.
- To pay OMP and SMP
- To ensure trainees on maternity leave are kept informed of any changes in relation to employment (e.g. policies and processes). NHSE will keep you updated on any changes in relation to training / education
- To process KIT days that you have used during your maternity leave

What are your responsibilities to your employer / host organisation/ NHSE during pregnancy and maternity leave?

- It is advised to inform your manager of your pregnancy as soon as possible and to complete the application form and return this along with your original MATB1 to the Lead Employer
- Ensure that the appropriate risk assessments are completed during your pregnancy to ensure your own and your baby's safety
- Report to your supervisor if you have any concerns at all about risks or hazards at work that could potentially put yourself or your baby at risk
- You should discuss with your supervisor how you would like to keep in touch during your maternity leave
- If you want to change your RTW date you must give 8 weeks' notice of this to the Lead Employer
- If you plan to continue breastfeeding when you return to work you will need to liaise with your host trust to ensure arrangements are in place for you, if you have any queries about this please contact the Lead Employer and please also see page 13 for further information on this.

Keeping in Touch (KIT) days

You are able to work up to 10 days during your maternity leave. If possible, you should discuss taking your KIT days prior to starting your maternity leave.

Please be aware that 'Keep in Touch' days should only be worked whilst you are on Maternity Leave and in receipt of Statutory Maternity Pay i.e. after the first two weeks and before the last 12 weeks of maternity leave.

Supported return to training

We understand that regardless of the reason, returning back into training can be a difficult and stressful time for a trainee. To ensure all trainees are clinically confident and fully supported when returning to training following a sustained period of absence, NHS England Education (NHSE) is committed to offering a number of mechanisms in order to support the return to clinical practice.

Examples include:

- Individualised SuppoRTT plan
- Access to ring fenced places on pre-existing specialty specific courses and regional teaching days
- Period of enhanced supervision
- Return to Clinical Practice Days
- Additional funding for bespoke training may be available

In order for trainees, to document any plans to stay up to date with training whilst away from practice and also identify any anticipated support required upon their return, trainees are now required to complete an individualised SuppoRTT plan and participate in structured planning and review meetings when leaving and returning to training with their Training Programme Director (TPD) or Educational Supervisor (ES).

Each Specialty School will have their own supported return to training programme and will be able to direct trainees as appropriate to support available. Trainees should contact their TPD as soon as possible in advance of taking time out of training, but no later than three months prior to their leave.

Further information can be found via the relevant NHSE website.



Supported Return to Training days

In agreement with NHSE, the Lead Employer will facilitate trainees to undertake Supported Return to Training (SRTT) days during their period of accrued annual leave. Trainees will be allowed to take up to 10 days of supportive activities during their annual leave period. The total number of KIT days and Supportive Return to Training days combined shall not exceed 10 days.

An example of how the different elements would work is set out below:-

Week 1-2

Maternity leave (a trainee is not allowed to undertake any work during this period as set out in employment law).

Week 3-25

Maternity leave trainee does not request to undertake any KIT days.

Week 26

Trainee requests to attend ALS course for example 2 days. Trainee will be paid the difference between what they are currently receiving in terms of SMP and OMP and paid a top up to normal pay.

Week 27-39

Trainee remains on Maternity leave .

Week 40-52

The trainee is currently in a no pay period of SMP and therefore under HMRC current rules cannot undertake KIT days as there is no SMP to deduct. Trainee enters accrued annual leave period, for the purposes of illustration this is 8 weeks.

As trainee has used 2 KIT days they would have 8 SRTT days to utilise during this period.

Week 1-8 of Annual Leave

It is agreed that the trainee can job shadow one day a week during the 8 week period. Therefore, 8 days of annual leave would need to be added on to the end of the 8 week period therefore extending the actual date of the supported return to training plan start date by 8 working days.

Supported Return to Training days cont.

Any trainee who uses a day of annual leave to undertake such training will be given the annual leave day back and this must be taken prior to their return to work. KIT / SPLiT / Supported Return to Training days cannot be used to undertake locum work.

Any trainee wishing to undertake a Supportive Return to Training day should contact the Lead Employer who will provide guidance and support to facilitate these days.



Guidance for host organisations when carrying out risk assessments for trainee doctors

All organisations have a statutory obligation, as governed by the Management of Health and Safety at Work Regulations 1999, to protect the health and safety of new and expectant mothers. Therefore, once a trainee has informed the LE / Host in writing of their pregnancy, the Host Organisation is obliged to undertake an individual risk assessment that aims to identify hazards and assess risks.

The Host must take individual action to remove, reduce or control any risks that are significant. The guidance below is designed to assist host organisations in undertaking this risk assessment.


Due to pregnancy being a self-limiting condition, HWWB advise that the trainee, in conjunction with the host organisation, will be best placed to review the risks in the working environment.

Initial risk assessment for new/expectant/breastfeeding mothers can be found by <u>clicking here</u>

Supporting documents

Principal Legislation

- The Health and Safety at Work ect. Act 1974 Click here to download and view
- The Employment Rights Act 1996 Click here to download and view
- The Management of Health and Safety at Work Regulations 1999
 <u>Click here to download and view</u>
- The Workplace (Health, Safety and Welfare) Regulations 1992 Click here to download and view
- The Control of Substances Hazardous to Health Regulations <u>Click here to download and view</u>



Lead Employer Maternity, Paternity and Adoption Policy application forms

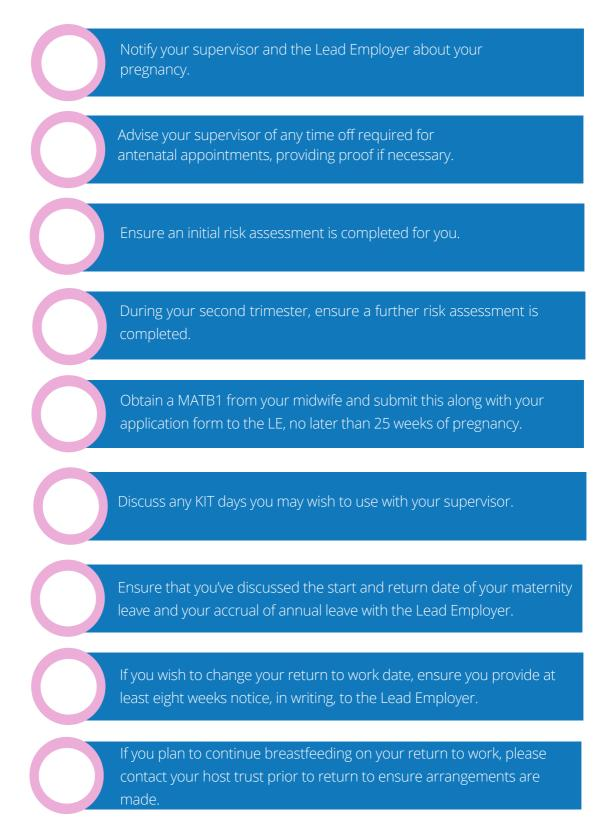


Download / View

Checklist for trainees

Use this checklist to ensure that you've followed all the necessary steps, before you go on your maternity leave.





Frequently Asked Questions



• When do I need to tell you I am pregnant once I am pregnant?

A You must inform the Lead Employer and your supervisor by the end of the 25th week of pregnancy.

Q Am I able to take time off work for antenatal appointments?

A You are entitled to reasonable paid time off for antenatal appointments, you may be asked to produce evidence to support these appointments.

Q How does maternity leave affect annual leave?

A You continue to accrue annual leave whilst on maternity leave and this must be taken in full prior to your return from maternity leave.

Q When can I start my maternity leave?

A The earliest you can start your maternity leave is 11 weeks before the baby's due date.

• What happens if my baby is born prematurely?

A If your child is born prior to the commencement of maternity leave, your maternity leave will commence the day after the birth.

You should inform the Lead Employer as soon as possible to ensure appropriate payments are made.

• What if I am sick prior to commencement of maternity leave?


A If you are sick with a pregnancy related illness, anytime during your pregnancy, normal sick leave provisions will apply. If you are sick within the last four weeks of your pregnancy, you will immediately commence maternity leave.



Breast feeding support in the workplace

All hosts should consider making reasonable adjustments for trainees who are breast feeding and wish to continue following a return to work.

Steps for your host organisation



- It is good practice for Hosts to discuss with trainees who are still breastfeeding what could be reasonably and proportionately done to facilitate breastfeeding on their return from maternity. These discussions should take place as early as possible.
- Provide trainees with adequate notice of how breastfeeding breaks will be provided in order for the mother to adjust her breastfeeding routine if needed.
- The Law requires organisations to provide trainees who are breastfeeding with somewhere to rest and lie down.
- A risk assessment should be undertaken.
- The trainee is offered appropriate time off during her shift in order to express her milk.
- Facilities:
- Provided with a private space where the mother can express milk.
- Appropriate refrigerator to store the milk.
- The trainee is allowed to arrange for her husband/partner/care giver to bring their child into work in order for the mother to breastfeed (unless H&S foresee any issues with these visits).

Further information on the above please see:

Maternity Action - Breastfeeding at Work

Health and Safety Executive - New and expectant mothers

NHS Guidance - Breastfeeding and work

Lead Employer Flexible Working Policy and application form

Contact details

For all general enquiries, please contact the Lead Employer team at:





Please note that we will respond to your queries over the phone or via email in a timely fashion Monday-Friday (*** Excluding bank holidays)